# **ALDRIDGE**

# SolSolution Apollo L



Dual CCT Solar Pedestrian Light

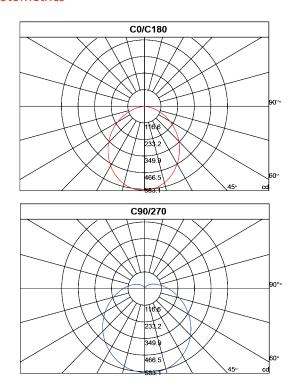
- Walkways
- Security Lighting

# **Product Specifications**

SolSolution Apollo L	
Joisolation Apollo E	
Peak LED Power	18W
LED Type	SMD2835 164 Pcs
Luminous Flux	>2,800lm
CCT Range	Dual Colour 3000K + 4000K or 3000K + 6000K
CRI	>80
Beam Angle	150°
Battery Pack Data - 154WH	
Nominal Battery Voltage	154WH 12.8V
Battery Type	LiFePO4 32700 600mA 3.2V
Battery autonomy	2 days backup 3~5 days in motion detection mode
Control Method	Automatic dusk till dawn
Working temperature	-20°C to +70°C
Life Cycle	DOD 50%, 4000 cycles
Charge Time	4 Hours
Discharge Time	24 Hours
Warranty	3 years
Solar Panel	
Maximum solar input power	42W/18V Monocrystalline
Solar Cell Efficiency	>21.5%

Solar Charge Controller	
Solar Charge Controller	MPPT controller with 4G remote
Motion Sensor	Microwave
Environmental Data	
Working Temp.	-20 °C ~ 70 °C
Fixture	
Light Fixture Material	Aluminium Die casting Polycarbonate
IP Rating	IP65
Product Finish	Black RAL9011
Weight	9.6kg
G.W/Light	13.50kg
Fixture Size	580Dmm x 455mm
Pole Diameter to Fit	76mm (pole not included)
Warranty	3 years

# **Photometrics**





# SolSolution Apollo L

Introducing the Aldridge SolSolution **Apollo L**. This robust solar-powered luminaire will provide exceptional dusk to dawn lighting for urban locations or low light areas, providing extra public security. Sleek and contemporary in design, the Apollo L comes with additional features including; remote control, motion sensor and variable light settings.


Apollo L is an advanced design with a smart control operation, illuminates an area with a 360° glare-free beam. It can be installed almost anywhere with adequate sunlight. With zero operating costs, and reduced installation costs, the Apollo L is the perfect solution for reducing the carbon footprint.

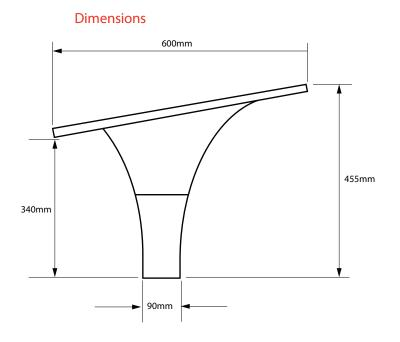
Apollo L uses a combination of the latest technology including, lithium battery, solar panel, and smart control system. The highly-efficient 42W solar panel and MPPT solar charged controller, ensure sufficient power can be generated every day to ensure the stability of the luminaire to

work all year round.

With built-in lighting programs, Apollo's lighting power and operational times can be adjusted via the remote control. The luminaire can also operate using a motion detection mode. The Apollo L has customisable color temperatures, brightness settings and operational time to correspond with daylight hours.

Aldridge SolSolution Apollo L is the perfect solution for illuminating public areas with a quality robust fitting, which is not only elegant in design but offers zero operational costs.







#### **Features**

- High quality solar powered luminaire
- 2.4 Gb long-range remote control operates:
  - Variable CCT and brightness settings
  - Constant lighting or motion sensor operation
- Highly efficient luminance, up to 180lm per watt
- 360° area lighting
- 360° motion sensor
- Premium LifeP04 built in battery pack
- Dual layer optics to create even light distribution
- Weather proof, IP65
- Aluminium die cast body
- Anti-theft stainless steel screw fixings

#### **Benefits**

- Public Safety and Security
- Multi Function Design
- Customisable Program
- Long lifetime and Reliability
- 2800 Lumens
- Minimal Glare
- Minimum Installation Costs
- Energy Saving
- Low Maintenance
- Easy Clean

# **ALUMINIUM DIE CASTING**


Quality finished aluminium body, reduces the possibility of rust or oxidation even after long-term use. Maintaining the color, lustre and finish for years to come.

# **OPAQUE DIFFUSER**

With up to 93% light transmittance, the opaque diffuser gives a uniform light output without the glare.

# LED TECHNOLOGY

With 180lm/Watts luminance efficiency. SolSolution Apollo L features adjustable color temperatures and brightness, between 3000K and 6000K (or 4000K), brightness can be adjusted between 20%~100% as required. The aluminum heat sink provides superb LED lighting efficiency by keeping it operational under 60° to greatly extend the lifetime of LED chip.



# **DRAINAGE HOLES**

Built in drainage holes prevent the build up of water and vapour and prevents deterioration of the luminaire.









# **ANTI-THEFT SCREW FIXINGS**

Special stainless steel 304 anti-theft, rust resistant screws, makes installation easy, and secures the fitting to prevent theft.

#### **MONOCRYSTALLINE PV**

42W 18V solar panel, designed to generate continuous power supply.



# **LIFEPO4 BATTERY**

Built in lithium battery with up to 4000 cycles D.O.D 50%. Ensuring system keeps running up to 8 years without any maintenance. Battery capacity: 154WH.

#### TRANSPARENT COVER

Strong, transparent polycarbonate cover protects the opaque optics from damage and seals the unit against insects. keeping the inside of the light clean and the outside easy to clean and maintain.

#### MPPT CONTROLLER+ SENSOR

Inbuilt microwave sensor. The motion detection mode is controlled via the MPPT remote control.

#### **76MM DIAMETER**

Suitable for pole between 60~76mm Dia. Easy to secure to using 2 x M8 screws.



# 2.4G REMOTE CONTROL

2.4G remote control has a long distance range and 360° signal transmission. Its functionality sets light power, color temperature and operational hours.





Before and After Installation - Hobart Tasmania

#### NSW

P: +61 2 9701 9900 e: info@trafficltd.com.au

#### NT

P: +61 8 8947 0733 e: info@trafficltd.com.au

#### QLD

P: +61 7 3184 2000 e: info@trafficltd.com.au

#### VIC

P: +61 3 9430 0222 e: info@trafficltd.com.au

#### **ACT**

P: +61 2 6299 7922 e: info@trafficltd.com.au

#### TAS

P: +61 3 6273 1177 e: info@trafficltd.com.au

#### SA

P: +61 3 9430 0266 e: info@trafficltd.com.au

#### WA

P: +61 8 9248 1002 e: info@trafficltd.com.au

#### **UNITED KINGDOM**

P: +44 (0) 1159 223 797 e: info@aldridgetraffic.co.uk

















